

MANUFACTURERS OF LOCKSETS AND ARCHITECTURAL HARDWARE OF FINE QUALITY



LATCHSETS & LOCKSETS

OMNIA

Latchsets and Locksets

Since 1964, OMNIA has supplied the industry with architectural hardware that is uniquely and stylishly designed, yet exceptionally functional. Today, OMNIA continues to provide aesthetically pleasing and useful designs.

This catalog is a showcase of our exquisite collection of knob and lever latchsets, mortise and deadbolt locksets, and narrow backset locksets. It is fully enhanced with technical specifications, including diagrams that are exploded to show generous details.

We are proud of the attention given to every element, from quality to innovation, from service to marketing. A blending of traditions of excellence, coupled with a strong commitment to modern technologies, makes OMNIA the sound choice for any residential or commercial application. That is why for over five decades OMNIA has been opening and closing millions of doors all around the world.

TABLE OF CONTENTS

Section	Page
Finish Index	3
LATCHSETS SECTION	4–23
Latchsets Product Data	. 5–7
Modern Latchsets	8–11
Stainless Steel Latchsets1	2–14
Traditions Latchsets 1	5-17





FINISHES



	Code	Description		Code	Description
	US3	POLISHED BRASS, LACQUERED		US26D	SATIN CHROME PLATED
	US3A	POLISHED BRASS, UNLACQUERED		US32	POLISHED STAINLESS STEEL
	US4	SATIN BRASS, LACQUERED		US32D	SATIN STAINLESS STEEL
	US4A	SATIN BRASS, UNLACQUERED		SB	SHADED BRONZE, LACQUERED
	US5A	ANTIQUE BRONZE, UNLACQUERED	6	ТВ	TUSCAN BRONZE, LACQUERED
	US10B	OIL-RUBBED BRONZE, LACQUERED	15 CC	BAS	SIENA BRASS, LACQUERED
	US14	POLISHED NICKEL PLATED, LACQUERED	CON.	BPS	VENETIAN NICKEL, LACQUERED
6	US15	SATIN NICKEL PLATED, LACQUERED		D	FLORENTINE BRASS, LACQUERED
	US26	POLISHED CHROME PLATED	ALM.	ETR	ETRUSCAN BRONZE, LACQUERED

OMNIA 3



OMNIA MODERN

The CLASSICO Collection



OMNIA TRADITIONS



OMNIA Stainless Steel









LATCHSETS WITH SOLID BRASS OR STAINLESS STEEL TRIM

MNIA's latchsets in this program are packaged complete with knobs or levers, specified roses, tubular latch, a metal spring loaded sub-rose, spindle, and all mounting hardware. An installation template is included. Lever latchsets are supplied with extra heavy duty latches.

Functions are passage, privacy, pair dummy and single dummy. These latchsets are designed both for new installations and for replacement hardware on doors with standard bore up to $2^{1/8}$ ". Backsets of $2^{3}/_{8}$ " and $2^{3}/_{4}$ " are available.

The designs range from traditional to contemporary to ornate in a selection of finishes to complement any design motif.

PRODUCT DATA

Knob and Lever Latchsets

- Will fit 2¹/₈" bore.
- For residential and commercial use. Consult with OMNIA for commercial applications.
- $2^{3}/_{8}$ " and $2^{3}/_{4}$ " backsets available.
- Supplied for 2³/₈" backset and 1³/₈" door thickness unless otherwise specified.
- All lever latchsets are ADA approved.

Concealed Screw Roses:

Modern	2 ^₅ %" dia. x ¾" proj.
Traditional	2 ^₅ %″ dia. x ¾″ proj.
Square	25⁄8″ sq. x ⁷ ⁄16″ proj.
Beaded	2 ⁵ ⁄ ₈ " dia. x ⁷ / ₁₆ " proj.
Roped	2 ⁵ ⁄‰" dia. x ½" proj.
Reed & Ribbon	2 ⁵ ⁄‰" dia. x ½" proj.
Ornate	2 ⁵ ⁄‰" dia. x ½" proj.

Roses have been specifically designed for use with the knobs and levers with which they are shown in this catalog. Each set consists of solid brass knobs or levers, concealed screw finished roses, metal thru-bolting rose cassette, latch, strike, dust box, faceplate, spindle, all necessary mounting screws, installation template and instructions.

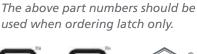
About our Tubular Latch

- All dimensions are standard to fit existing bores for replacement installations.
- Tough, non-rusting materials used throughout. Face covers and strikes are solid brass. No. 013 "T" strike supplied as a standard or No. 014 "Full Lip" strike as an option. Specify when ordering.
- Critical interior parts are made of solid brass.
- For over five decades OMNIA's latches have been opening and closing millions of doors all around the world.
- 28° rotation to retract latch.



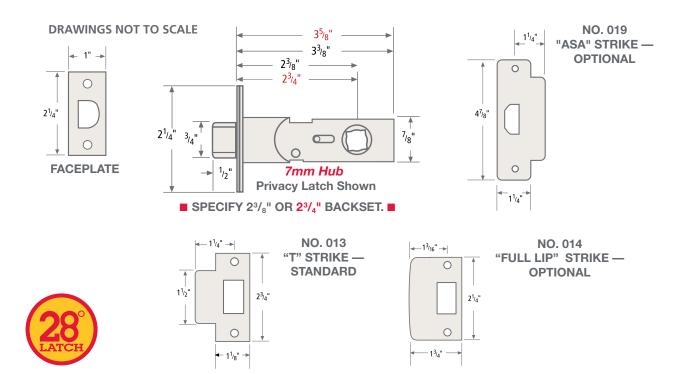
All OMNIA lever latchsets meet ADA accessibility requirements.

	IES (7 mm hub) 2¾" backset, passage knob latch		
105KPA34:	2¾" backset, passage knob latch		
106KPR38:	2¾″ backset, privacy knob latch		
106KPR34:	2¾" backset, privacy knob latch		
Lever Latches (7 mm hub)			
105LPA38:	2 ³ / ₈ " backset, passage lever latch		
105LPA34:	2¾" backset, passage lever latch		
106LPR38:	2¾" backset, privacy lever latch		
106LPR34:	2¾" backset, privacy		





lever latch



OMNIA PRODUCT DATA

Sub-Rose Cassette Features

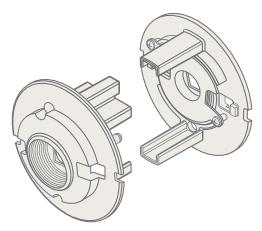
Metal sub-roses feature self-aligning thru-bolts. Spring-assisted outside and inside. Three spring tensions are available: Knob Strength, Lever Strength and Heavy Duty Lever Strength.

#982/K Sub-Rose Cassette: Knob Strength Spring

#982 Sub-Rose Cassette: Lever Strength Spring

#982/HD Sub-Rose Cassette: Heavy Duty Lever Strength Spring

#982/PD Sub-Rose Cassette: Pair Dummy



Component parts Ea & Eb as shown below.

Latchset — Exploded To Show Detail

- A) Door Knob/Lever (2)
- B) Set Screw (2)
- C) Nylon Threaded Washer (2)
- D) Finished Rose (2)
- Ea) Metal Spring Assist Sub-Rose
- Eb) Metal Spring Assist Sub-Rose
- F) Spindle (Teardrop groove positioned towards set screw)
- G) Tubular Latch
- H) Privacy Locking Block Machine Screw
- I) Privacy Locking Block Locking Stopper
- J) Privacy Locking Block

- K) Tubular Latch Faceplate
- L) Tubular Latch Strike Plate
- M) Tubular Latch Dust Box
- N) Thru-Bolt Machine Screws With Locking Washer (2)
- O) Washer Installation Tool
- P) Emergency Release Key

Applies to:

•MNIA MODERN **OMNIA** TRADITIONS The CLASSICO Collection



LATCHSETS

PRODUCT DATA

OMNIA

Functions

Passage: Latch operates by lever (or knob) from either side of door. Uses 7mm solid spindle.

Privacy: Latch operates by lever from either side of door. Push button on interior rose engages privacy; emergency release hole is on exterior rose. Turning inside lever will release privacy and retract latchbolt. For bathroom or bedroom. Uses 7mm split spindle. **Pair Dummy:** Trim on both sides of door. Lever with thru-bolted, concealed screw rose set.

Single Dummy: Lever trim on one side of the door only. Available for surface mounting or thru-bolting.

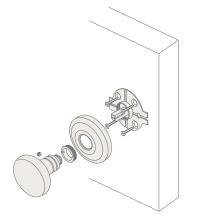
Dummy applications not recommended for commercial use.

LATCHSETS

Single or Pair Dummy Roses

Single Dummy Rose

1. Surface Mounted Concealed Screws No screws are exposed. Shipped unassembled.



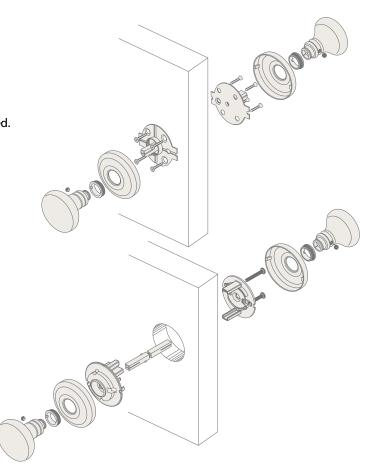
Pair Dummy Rose Options

1. Surface Mounted Concealed Screws No screws are exposed. Shipped unassembled.

2. Dummy for 2 1/8" bore.

Applies to: MINIA MODERN OMNIA TRADITIONS The CLASSICO Collection

For *Prodigy* & OMNIA Stainless Steel see applicable catalogs











•MNIA











Stainless Steel



LATCHSETS

Stainless Steel







Stainless Steel



Reference our Stainless Steel Catalog for product information

TRADITIONS





•MNIA



TRADITIONS

4¹/₂"

2¹/4"

2³/₁₆"



OMNIA

TRADITIONS





Reference our Traditions Catalog for product information

LATCHSETS





Ornate



The CLASSICO Collection





•MNIA



Reference our Prodigy Catalog for product information

20

STAINLESS STEEL PRIVACY BOLTS OWNIA



068 Privacy Bolt Set

068/238: 2³/₈" backset

068/234: 2³/₄" backset

102 Privacy Bolt Set 102/238: 2³/₈" backset 102/234: 2³/₄" backset OmniaIndustries.com | 973.239.7272

21



BRASS PRIVACY BOLTS (CONT.)



MORTISE DEADLOCK

105/234: 23/4" backset

Backset: Available with 2³/₄" backset only.

- Doors: $1\frac{3}{4}$ " thick with $4\frac{1}{2}$ " minimum stile as standard. For doors over 1³/₄" thick, please specify door thickness.
- Case: Heavy wrought steel with zinc dichromate finish for corrosion resistance. 4"w x 3"h
- Front: Adjustable armored steel front, with 11/8"w x 45/8"h solid brass or stainless steel faceplate for all lock bodies.

9163/234: 23/4" backset

- Deadbolt: 1"proj. x ⁵/₈" thick x 1¹/₁₆"h full throw stainless steel.
- Springs: High carbon steel.
- Solid brass or stainless steel strike plate. 1¹/₈"w x 3¹/₂"h Strike:
- Cylinder: Solid brass from bar stock. Made in USA. Schlage "C" keyway When applicable, cylinder collars are supplied with compression spring. Available on special orders with a variety of other keyways & key combinations.
- Specify Keyed Alike (KA) when needed. Master/Grand/Construction Keying: keying available at additional cost.

OmniaIndustries.com | 973.239.7272



104CL/234: 23/4" backset

NON-PRE-BORE ROSES





Surface Mounted Roses: Rose designs include traditional, beaded, modern or rectangular. These roses are intended for use on doors that do not have existing 2¹/₈" holes.

THRU-BOLTED ROSES FOR MORTISE OR TUBULAR



US3, US14, US15, US26, US26D, SB

OMNIA



OMNIA



NARROW PLATE LATCHSETS WITH SOLID BRASS TRIM

MNIA's line of tubular latchsets continues with its collection of narrow plate designs. Each set employs a solid brass knob or lever, partnered with an elegant, slender plate.

Functions are: passage, privacy, pair dummy and single dummy. The privacy set uses a privacy mortise bolt constructed of a metal case and featuring a solid brass bolt.

Narrow plate latchsets include two knobs or levers, thru-bolt assembly backplates, tubular latch, spindle and all mounting hardware. An installation template is included. Lever latchsets are supplied with extra heavy duty latches.

24

PRODUCT DATA



Narrow Plate Latchsets

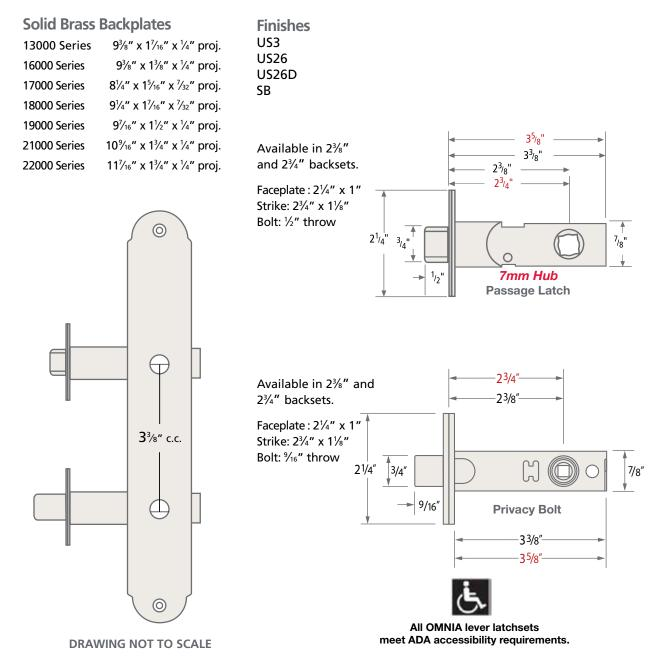
- Features our tubular latch used worldwide.
- For residential and commercial use. Consult with OMNIA for commercial applications.
- 2³/₈" and 2³/₄" backsets available.
 Supplied for 2³/₈" backset and 1³/₈" door thickness unless otherwise specified.
- All levers are ADA approved.

Functions

Passage: Latch operates by knob or lever from either side.

Privacy: Latch operates by knob or lever from either side. Locks by privacy bolt with turnpiece on inside; emergency release hole on outside plate. For bathroom or bedroom. Pair Dummy: Trim only. Available for surface mounting or with thru-bolt assembly. Dummy lever application not recommended for commercial use.

Single Dummy: Trim, one side only. Surface mounted. Dummy lever application not recommended for commercial use.



25

•MNIA



•MNIA



OMNIA



MORTISE AND DEADBOLT LOCKSETS WITH SOLID BRASS OR STAINLESS STEEL TRIM

MNIA's locksets with solid brass or stainless steel trim are the locks of choice when optimum security and stunning design are the objective. An extensive range of knob and lever styles in traditional, ornate and contemporary motifs are available with either mortise or tubular deadbolt lock options.

Built to withstand heavy use, our commercial grade, **UL listed**, fire rated, mortise locks combine precision engineering for security and durability with attractive designs. Available with two backset options ($2^{1}/_{2}^{"}$ and $2^{3}/_{4}^{"}$), all of our mortise locks are designed for use with heavyweight knobs or levers, with special springing provided on lever sets. A special rose assembly is bolted through the locks, and backplates feature a unique inside-to-outside mounting. Outside roses or backplates are always screwless.

OMNIA's line of deadbolt locksets provide the ease of installation, while maintaining the stylish look of a mortise lockset. Unique to all OMNIA deadbolt locksets is the sleek, distinctive, flush-mount cylinder design which not only enhances their appearance, but provides excellent protection against tampering with the cylinder mechanism.

To truly set off an entry in the grand style, while providing unmatched security, only OMNIA mortise or deadbolt locksets will do.

OMNTA

PRODUCT DATA



Mortise & Deadbolt Solid Brass Backplates

1000 Series — Traditional Roses — $2^{5}/_{8}$ " diameter x $^{9}/_{16}$ ". 2000 Series — Modern Roses — $2^{9}/_{6}$ " diameter x $^{3}/_{8}$ ". 2000S Series — Square Roses — $2^{9}/_{6}$ " square x $^{7}/_{16}$ ". 3000 Series — Traditional Backplates — $10^{9}/_{16}$ " x $2^{3}/_{8}$ " x $^{5}/_{16}$ ". 4000 Series — Modern Backplates — $8^{1}/_{4}$ " x 2" x $^{1}/_{4}$ ". 11000 Series — Traditional Backplates — $8^{1}/_{4}$ " x 2" x $^{1}/_{4}$ ".

- **12000 Series** Modern Backplates 10⁹/₁₆" x 2³/₈" x ⁵/₁₆".
- 24000 Series Roped Backplates 10⁵/₈" x 2⁷/₁₆" x ³/₈".
- 25000 Series Beaded Backplates 10⁵/₈" x 2³/₈" x ⁵/₁₆".
- 26000 Series Traditional Backplates 10⁵/16" x 2³/4" x ⁵/16".
- **53000 Series** Ornate Backplates 13⁷/₈" x 2⁷/₈" x ³/₈".
- 57000 Series Ornate Backplates 14" x 3" x ³/₈".

Mortise Locksets

Available with two backset options— $2\frac{1}{2}$ " or $2\frac{3}{4}$ ". Please specify when ordering.

Backset: Available with two backset options: $2\frac{1}{2}$ " or $2\frac{3}{4}$ ". Please specify backset on order.

For Doors: $1^{3}/4^{"}$ thick as standard. For doors over $1^{3}/4^{"}$ thick, please specify door thickness.

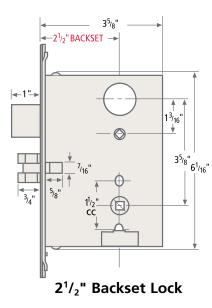
- 2¹/₂" b.s.: with 3⁷/₈" minimum stile
- $2\frac{3}{4}$ " b.s.: with $4\frac{1}{2}$ " minimum stile

Case: Heavy wrought steel with zinc dichromate finish for corrosion resistance. 2½″ b.s.: 3½″ x 6⅓6″ x 1⅔6″

2³/₄" b.s.: 3¹⁵/₁₆" x 6¹/₁₆" x ¹⁵/₁₆"

Front: Adjustable armored steel front, with 8" x 1%" solid brass faceplate for all lock bodies. Finished to match trim.

Latchbolt: Two-piece anti-friction design made from solid brass. Both lock bodies with $1" \times \frac{3}{2}" \times \frac{3}{2}"$ full throw.



Deadbolt:

- 2½" b.s.: 1¾16" x ¾16" x 1" full throw solid brass with sawproof insert.
- 2¾" b.s.: 1½" x ½" x 1" full throw stainless steel.

Springs: High carbon steel.

Strike: Solid brass curved lip strike. 4%" x 1%" x lip 1%" to center. Finished to match trim. Dust box supplied as standard. Extended lip strikes available.

Hand: When ordering specify right or left hand, and reverse bevel if applicable. Reversing instructions available.

Same strike supplied with both

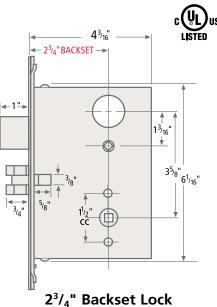
21/2" and 23/4" b.s. locks.

Cylinder: Solid brass from bar stock. Made in USA. Schlage "C" keyway supplied as a standard, with two OMNIA nickel silver keys. When applicable, cylinder collars are supplied with compression spring. Available on special order with a variety of other keyways & key combinations.

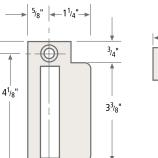
Keying: Specify Keyed Alike (KA) when needed. Master / Grand / Construction keying available at additional cost.

Safety Standards: 2½" and 2¾"b.s.: UL Listed 3 Hour (R13846). Grade 1 certified to ANSI/BHMA A156.13.2005 standard - exceeding 5 million cycles at independent third party test facility.

Made In U.S.A.



MORTISE AND DEADBOLT LOCKSETS



4⁷/8"

Extended lip strikes available.

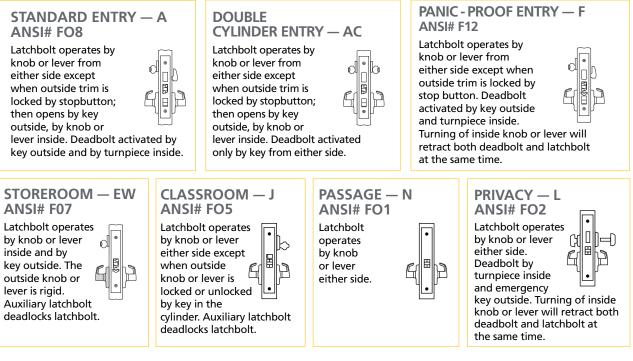
DRAWINGS NOT TO SCALE

OMNIA PRODUCT DATA

Mortise Locksets

Available with two backset options— $2\frac{1}{2}$ " or $2\frac{3}{4}$ ". Please specify when ordering.

All lever entry sets provide a lever outside and a lever inside with matching rose or backplate. If the outside trim is a lever with plate, the inside trim will match. If the outside trim is a lever with rose, the inside trim will be a lever with rose. The same is true for sets employing knobs. For additional trim options, see our Latchsets section.



Commercial Installations: Please specify when ordering locksets for commercial use. Dummy applications are not recommended for commercial use.



All OMNIA lever locksets meet ADA accessibility requirements.



Sectional Trim Mortise Locksets

When ordering mortise locksets with sectional trim, please note: Locks in the **1000 Series**, will be supplied with the rose as shown with that specific model knob or lever in the Latchset section of this catalog (traditional, beaded, ornate or roped). Locks in the **2000 Series**, will be supplied with the modern rose as shown with that specific knob or lever in the Latchset section of this catalog. Locks in the **2000S Series** will be supplied with the square rose as shown below.



OmniaIndustries.com | 973.239.7272

PRODUCT DATA



Deadbolt Locksets

Standard — A

Latchbolt operates by knob or lever from either side. Deadbolt activated by key outside and turnpiece inside.

Double Cylinder – AC

Latchbolt operates by knob or lever from either side. Deadbolt activated only by key from either side.

Tubular Deadbolt with Mortise Cylinder

- Available with backset of $2\frac{3}{8}$ " or $2\frac{3}{4}$ ".
- Supplied for 2³/₈" backset and 1³/₄" door thickness unless otherwise specified.
- Fits narrow stiles of less than 4".
- For $2\frac{3}{8}$ " backset, stile width can be as narrow as $3\frac{5}{8}$ ".
- For $2\frac{3}{4}$ " backset, stile width can be as narrow as 4".
- Suitable for most pre-existing bores for cylindrical locks.
- Full 1" throw deadbolt.
- Supplied with Schlage "C" keyway as a standard. Available on special order with a variety of other keyways and key combinations.
- Deadbolt employs standard mortise cylinder for ease of re-keying and key changes.

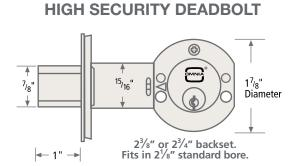
BACKPLATE

Tubular Latch Specifications

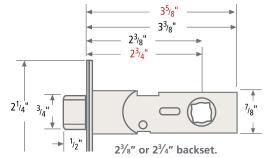
- All dimensions are standard for most replacement installations.
- Tough, non-rusting materials used throughout.
 Face covers and strikes are solid brass.
- Critical interior parts are made of solid brass.
- For over five decades these latches have been opening and closing millions of doors all around the world.

Specify either 2³/₈" or 2³/₄" backset.

DRAWINGS NOT TO SCALE



HEAVY DUTY TUBULAR LATCH



Auxiliary deadbolt kits (with collar) are also available. See pages 52-55.

OMNIA

OmniaIndustries.com | 973.239.7272





OMNIA







MORTISE AND DEADBOLT LOCKSETS





OmniaIndustries.com | 973.239.7272

OMNIA



Mortise With Plates

Mortise With Roses

Deadbolt With Plates

10[%]₁₆" Overall

US32D


OmniaIndustries.com | 973.239.7272











35

•MNIA

OMNIA





MORTISE AND DEADBOLT LOCKSETS

OmniaIndustries.com | 973.239.7272








Mortise With Plates Mortise With Roses Deadbolt With Plates

10⁵⁄₈" Overall


US3, US3A, US5A, US10B, US14, US15, US26, SB





OmniaIndustries.com | 973.239.7272





OmniaIndustries.com | 973.239.7272





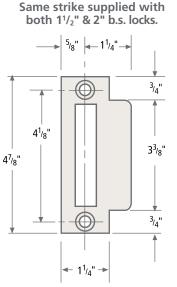
NARROW BACKSET LOCKSETS WITH SOLID BRASS TRIM

MNIA's narrow backset mortise locksets are ideal for use wherever a slim, elegant look is desired. In addition to enhancing any setting where they are employed, these slender designs provide superlative security with a standard mortise cylinder lock. This lock can also be used with OMNIA's standard thru-bolted roses. A perfect blending of classic style in a range of finishes, combined with American made reliability.



1¹/₂" and 2" Narrow Backset Mortise Locks

Available with two backset options -- $1^{1/2}$ " or 2". Other backset options available. Please specify when ordering. Available for levers only. Specify right hand or left hand. Not reversible.

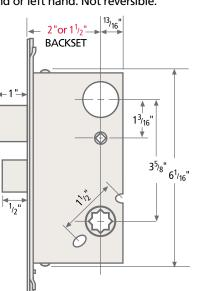


Extended lip strikes are available.

Backset: Available with two backset options 1½" and 2". Please specify backset on order.

Case: Heavy gauge plated steel. ■ 1½" b.s.: 6½6" x 25%6" x ¾" ■ 2" b.s.: 6½6" x 21%6" x ¾" Accommodates thru-bolted roses.

Front: Adjustable armored steel front, with 8" x 1/4" solid brass faceplate for both bodies. Finished to match trim.



DRAWINGS NOT TO SCALE

Latchbolt: Solid brass with 1/2" x 1" x

Deadbolt: Solid brass with 1/2" x 3/4" x

Strike: Solid brass curved lip strike.

match trim. Dust box supplied as

standard. Extended lip strikes are

41/8" x 11/4" x lip 11/4" to center. Finished to

 $\frac{1}{2}$ " throw.

1" throw

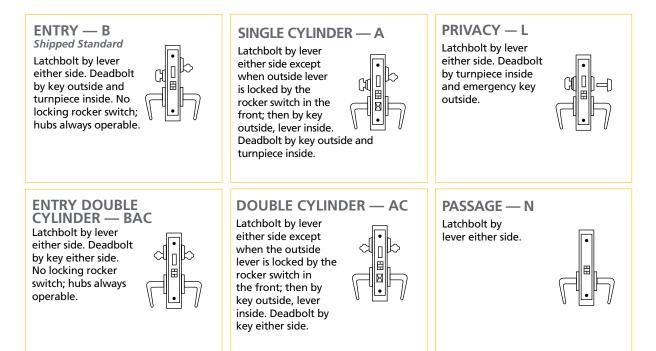
available.


Solid Brass Backplates	
60000 Series	11 ⁷ / ₁₆ " x 1 ³ / ₄ " x ¹ / ₄ " proj.
63000 Series	101/8" x 13/4" x 3/8" proj.
64000 Series	8¼″ x 2″ x ¼″ proj.
65000 Series	9½" x 1%16" x ¾" proj.

Made in U.S.A.

Cylinder: Solid brass from bar stock. Made in USA. Schlage "C" keyway supplied as a standard, with two OMNIA brass keys. When applicable, cylinder collars are supplied with compression spring. Available on special order in a variety of other keyways and key combinations.

Keying: Specify Keyed Alike (KA) when needed. Master / Grand / Construction Keying available at additional cost.





All shown trim can also be used with $2\frac{1}{2}$ " and $2\frac{3}{4}$ " backset mortise locks.



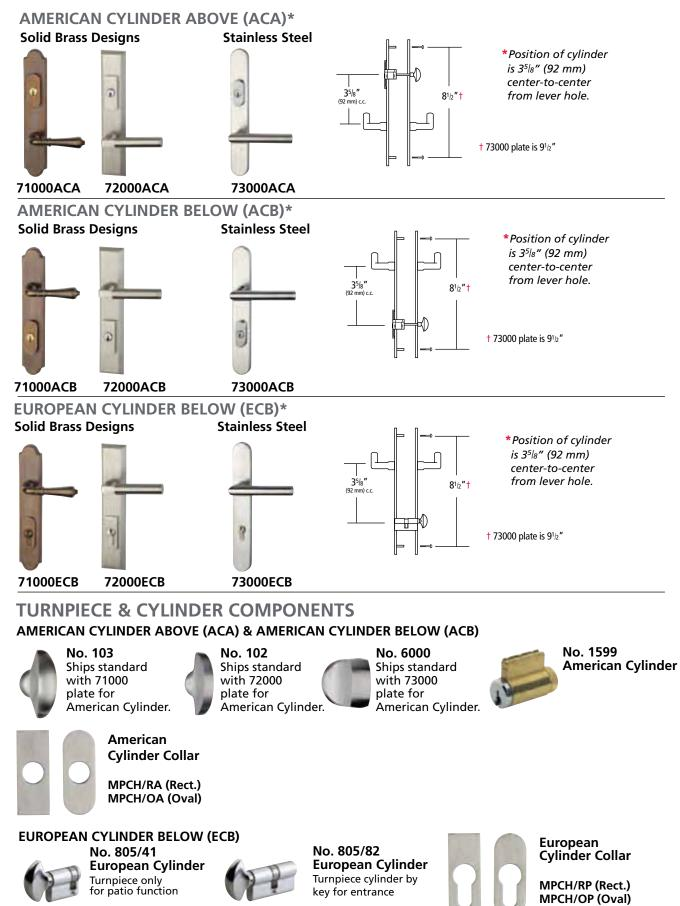




MULTIPOINT SOLID BRASS AND STAINLESS STEEL TRIM

MNIA's multipoint trim offers a high-end alternative to the basic trim that comes standard on swinging patio doors. Manufactured using the highest quality brass and stainless steel, the design options complement any aesthetic, be it traditional, modern or ornate. All of OMNIA's multipoint trim is available in multiple lock configurations: American Cylinder Above (ACA), American Cylinder Below (ACB) and European Cylinder Below (ECB). This line allows for the opportunity to match OMNIA trim on a wider array of interior and exterior doors throughout residential projects.





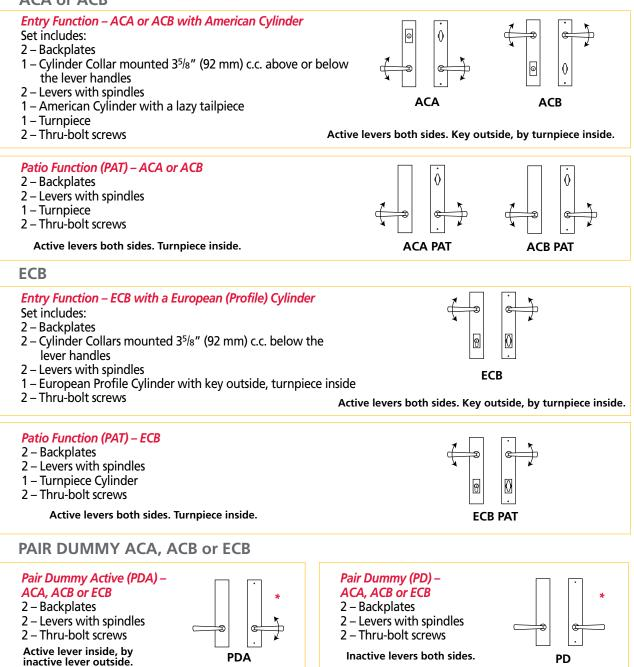
43

OMNTA

FUNCTIONS

INIA





* Drawing shows ACA only. Also available as ACB or ECB.


Thru-Bolting Mounting Screws are in a fixed location and cannot be modified. In some cases, new thru-bolting holes are required to be drilled at 8¹/2" (216 mm) c.c. (9¹/2" (242 mm) c.c. for 73000 plate). In most cases, our backplates will cover any existing thru-bolting holes. Our trim is intended to replace standard trim shipped by most door manufacturers.

71000 SERIES 9%" (244 mm) Long 13/4" (44 mm) Wide 1/2" (12.5 mm) Projection 81/2" (216 mm) c.c. Thru-Bolting

BACKPLATE DIMENSIONS:

72000 SERIES 9¹³/₁₆" (250 mm) Long 2" (50 mm) Wide ¹/₂" (12.5 mm) Projection 8¹/₂" (216 mm) c.c. Thru-Bolting **73000 SERIES** 11" (280 mm) Long 15%" (40 mm) Wide 7/16" (10 mm) Projection 91/2" (242 mm) c.c. Thru-Bolting





All trim available as ACA, ACB, or ECB. Not all styles shown. Additional designs available.

45

•MNIA

OMNIA





Solid Brass Mortise Handleset Stainless Steel Tubular Deadbolt Handleset

ENTRANCE HANDLESETS WITH SOLID BRASS OR STAINLESS STEEL TRIM

MNIA Entrance Handlesets, an unparalleled collection crafted with uncompromising quality, make for a grand entrance. The mortise lock offers the best security features to be had, and is available in several locking functions, with 2 ¹/₂" or 2 ³/₄" backsets. The tubular deadbolt handlesets are for use on doors with 5 ¹/₂" center-to-center holes, at 2 ³/₈" backset and 2 ³/₄" backset.

Whether contemporary, traditional or ornate in style, each and every OMNIA Entrance Handleset is beautifully designed and constructed of the finest materials. At OMNIA, design and safety are not exclusive from each other.

•MNIA

Solid Brass Mortise Lock Handlesets

For Doors: with $3^{7}_{/8}$ " minimum stile for $2^{1}_{/2}$ " b.s. lock. $4^{3}_{/8}$ " minimum stile for $2^{3}_{/4}$ " b.s. lock. $1^{3}_{/4}$ " thick as a standard. For doors over $1^{3}_{/4}$ " thick, specify door thickness.

Case: $2^{1}/_{2}$ " b.s.: $3^{5}/_{8}$ " x $6^{1}/_{16}$ " x ${}^{15}/_{16}$ " c $2^{3}/_{4}$ " b.s.: $3^{15}/_{16}$ " x $6^{1}/_{16}$ " x ${}^{15}/_{16}$ ". Heavy wrought steel with zinc dichromate finish for corrosion resistance.

Backset: $2^{1}/_{2}$ " or $2^{3}/_{4}$ ". ($2^{1}/_{2}$ " b.s. shipped standard.)

Front: Armored steel front, adjustable for beveled conditions. With 8" x 1^{1}_{4} " solid brass faceplate. Finished to match trim.

Latchbolt: 1" x $\frac{5}{8}$ " x $\frac{3}{4}$ " full throw. Solid brass with anti-friction design. US4 finish only.

Deadbolt: 1^{3}_{16} " x 9^{9}_{16} " x 1" full throw. Solid brass, one-piece component with saw-proof insert. US4 finish only.

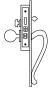
Springs: High carbon steel.

Strike: Solid brass curved lip strike. $4^{7}/_{8}$ " x $1^{1}/_{4}$ " x lip $1^{1}/_{4}$ " to center. Finished to match trim. Dust box shipped with set.

Hand: Fully reversible. When ordering specify right hand or left hand, and if reverse bevel is needed.

Cylinder: Solid brass from bar stock. Made in USA. Supplied with Schlage "C" keyway as a standard and two nickel silver keys. Ship standard Keyed Different (KD). Specify Keyed Alike (KA) when needed. Special keying available upon request.

Hubsize: .290" (7mm or $\frac{3}{8}$ ") hub. Broached on the square position. Hub is on one side of the lock only.







rocker switch; then opens by key outside, by knob or lever inside. Deadbolt activated only by key from either side. **Panic Proof** — F: Latchbolt operates by knob or lever inside, thumbpiece outside, except when outside trim

Standard — A: Latchbolt operates

by knob or lever inside, thumbpiece

outside except when outside trim is

locked by rocker switch; then opens by key outside, by knob or lever

inside. Deadbolt activated by key

Double Cylinder — AC: Latchbolt

operates by knob or lever inside, thumbpiece outside except when

outside and turnpiece inside.

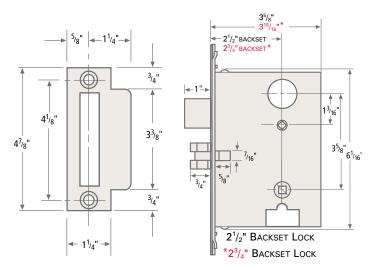
outside trim is locked by

LOCK OPTIONS:

is locked by rocker switch. Deadbolt activated by key outside and turnpiece inside. Turning of inside knob or lever will retract both deadbolt and latchbolt at the same time.

Other functions available on request.

Dummy applications not recommended for commercial use.



Same strike supplied with both $2^{1/2}$ and $2^{3/4}$ b.s. locks.

Conforms to requirements of ANSI / BHMA A156.13 Series 1000.



BACKPLATE DIMENSIONS:

AMAGANSETT Exterior: 21" x 2⁷/₈" x ³/₈" Interior: 13⁷/₈" x 2⁷/₈" x ³/₈" GEORGICA Exterior: 22¹/₈" x 3" x ³/₈" Interior: 14" x 3" x 3/₈" **ESTATE** Exterior: Cylinder Rose & Bottom Plate ---- $\begin{array}{c} 3^{1}/_{16} " x \ 1^{3}/_{4} " x \ 5^{\prime}/_{16} " \\ Top \ Plate - \ 4^{9}/_{16} " x \ 2^{13}/_{16} " x \ 5^{\prime}/_{16} " \\ Interior: \ 10^{5}/_{16} " x \ 2^{3}/_{4} " x \ 5^{\prime}/_{16} " \end{array}$ TUDOR Exterior (Top Plate) and Interior: 10⁵/₁₆" x 2³/₄" x ⁵/₁₆" Exterior: Bottom Plate — 3¹/₁₆" x 1³/₄" x ⁵/₁₆" WALDORF Exterior (Top Plate) and Interior: 10⁹/₁₆" x 2³/₈" x 5/₁₆" Exterior: Bottom Plate — $1^{3}/_{4}$ " Dia. x $\frac{1}{4}$ MANOR Exterior (Top Plate) and Interior: $10^{5}/_{8}$ " x $2^{3}/_{8}$ " x $5^{1}/_{16}$ " Exterior: Bottom Plate — $2^{1}/_{16}$ " x $1^{5}/_{8}$ " x $1^{1}/_{4}$ "





48

OMNIA



Interior Trim With 251 Lever Interior Trim

With 233 Lever



Stainless Steel Metro and Urban Tubular Deadbolt Handlesets

Available with two backset options – $2\frac{3}{4}$ " or $2\frac{3}{4}$ " ($2\frac{3}{4}$ " backset shipped standard). Please specify when ordering.

Lockset Options: A, F, PD, SDE, SDI (see box below)

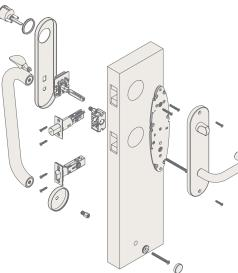
Metro Dimensions

5¹/₂" center to center Exterior (Top Plate) and Interior: 10¹/₄" x 2⁹/₁₆" x ⁷/₁₆" Exterior (Bottom Rose): 21/16" diameter

Overall: Exterior: Length 161/8" x 35/16" projection Interior: Length 10¹/₄" x 2⁷/₈" projection

Lock Options

Single Cylinder – A Panic Proof Entry – F Pair Dummy – PD Single Dummy Exterior – SDE Single Dummy Interior – SDI



Urban Dimensions

5¹/₂" center to center Exterior (Top Plate) and Interior: 10¹/₂" x 2¹/₂" x ⁷/₁₆" Exterior (Bottom Rose): 2" square

Overall: Exterior: Length 16³/₄" x 2³/₈" projection Interior: Length 10¹/₂" x 2⁵/₈" projection



URBAN

Tubular Deadbolt Lockset 5-1/2" Center to Center



OmniaIndustries.com | 973.239.7272







AUXILIARY DEADBOLT KITS WITH SOLID BRASS OR STAINLESS STEEL TRIM

MNIA's line of auxiliary deadbolt kits has many features which ensure a product of high security and style. The designs range from traditional to contemporary to ornate in a selection of finishes to coordinate with other OMNIA hardware offerings. Both the 1" deadbolt throw with sawproof inserts and the armored strike reinforcement with 3" wood screws provide optimal security.

•MNIA

OMNIA

SPECIFICATIONS

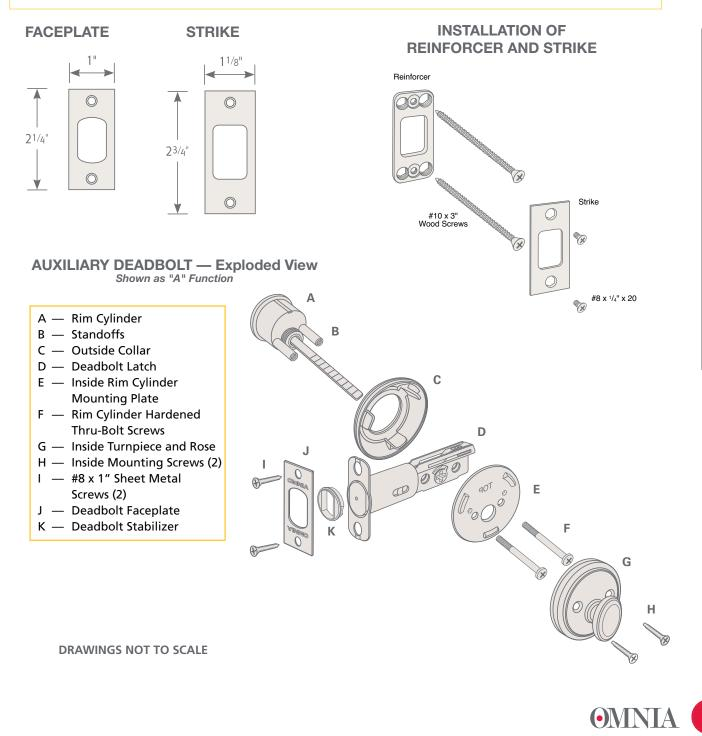
- Available in 2³/₈" or 2³/₄" backsets. Please specify backset and door thickness at time of order.
- Suitable for most pre-existing bores for cylindrical locks.
- Supplied with Schlage "C" keyway as a standard. Available on special order with a variety of other keyways and key combinations.
- Deadbolt employs a rim cylinder for ease of re-keying and key changes.

LOCK FUNCTIONS

A — Activated by key outside and turnpiece inside.
AC — Activated by key only from either side.
(For stainless steel auxiliary deadbolts only.)

Supplied with:

- $2^{3}/4^{"} \times 1^{1}/8^{"}$ finished strike.
- **2** $\frac{3}{4}$ " x 1 $\frac{1}{8}$ " x $\frac{3}{16}$ " armored strike reinforcement.
- Two #10 x 3" wood screws to reach door frame studs, two #8 x ³/₄" combo wood/metal screws, two #8 x ³/₄" sheet metal screws, and dust box.







52

STAINLESS STEEL AUXILIARY DEADBOLTS OWNIA














In addition to the selection of latchsets and locksets shown in this catalog, OMNIA also offers beautifully crafted decorative cabinet hardware, trim hardware and hinges. For a comprehensive view of all of our lines, please visit our website at:

www.OmniaIndustries.com











Box 330, Cedar Grove, NJ 07009 = www.OmniaIndustries.com = 973.239.7272 = Fax: 973.239.5960







© Copyright 2016, OMNIA Industries, Inc.